


FiLL in one circle every time you read a book together. Once every circle is filled, stop by the Library for your certificate!

#### EARLY LITERACY TIP

Children can Learn to recognize the shapes and sounds of the 26 Letters of the alphabet with ABC books. Preshool children can also Learn about story creation: that stories come from ideas created in the mind first.








FiLL in one circLe every time you read a book together. Once every circLe is fiLLed, stop by the Library for your certificate!

#### EARLY LITERACY TIP

Children Love games, and play teaches that stories aren't just things that exist on paper separate from personal experience. Invite children to act out the actions in the book.








FiLL in one circLe every time you read a book together. Once every circLe is fiLLed, stop by the Library for your certificate!

## EARLY LITERACY TIP

Singing heLps children Learn and memorize stories and fascinating facts. Play music often to harness this power.








FiLL in one circLe every time you read a book together. Once every circLe is fiLLed, stop by the Library for your certificate!

#### EARLY LITERACY TIP

Read a book by an author who has the same first or Last initiaL as your chiLd. Write your chiLd's name and point out the Letter as you read.








FiLL in one circle every time you read a book together. Once every circle is filled, stop by the Library for your certificate!

## EARLY LITERACY TIP

Parents can encourage reading in their children, even at the youngest age, by modeling a Love of books! When choosing books to share with a child, Look for colorful pictures and an engaging story.








FiLL in one circLe every time you read a book together. Once every circLe is fiLLed, stop by the Library for your certificate!

## EARLY LITERACY TIP

Children Love to talk! Encourage them by including stories with repeating sentences or phrases, animal sounds, or onomatopoeia!








FiLL in one circLe every time you read a book together. Once every circLe is fiLLed, stop by the Library for your certificate!

## EARLY LITERACY TIP

Go on an aLphabet hunt around the neighborhood, a store, or even the Library. See if you can find items for each Letter.








FiLL in one circLe every time you read a book together. Once every circLe is fiLLed, stop by the Library for your certificate!

## EARLY LITERACY TIP

Act out your favorite story. Grab some stuffed animals or make your own puppets to help tell the story!








FiLL in one circLe every time you read a book together. Once every circLe is fiLLed, stop by the Library for your certificate!

## EARLY LITERACY TIP

Try to read the rainbow. Search for a book that has a cover of each coLor and make your very own book rainbow!







FiLL in one circLe every time you read a book together. Once every circLe is fiLLed, stop by the Library for your reward and to be entered into a drawing!

# EARLY LITERACY TIP

Keep reading fun! Read in a special place like a blanket fort. Read to a pet or a stuffed animal. Most of all, keep reading!



